

Contents

An Introduction to LSI p2 LSI Language Learning System p4 Student Progress p5 **Additional Academic** Support & Management p7 Academic Term Abroad & Academic Year Abroad p8 General Courses p9 World of Work p10 Exam Preparation p12 About LSI's Pathway Programme p14 Why Choose LSI's Pathways Programme? p15 **Programme Information pl6** Pathways Admission p17 Partner Colleges & Universities p18 LSI's Pathway Counsellors p20 Pathways in Australia p21 Pathways in the UK p22 Pathways in Canada p24

Pathways in USA p25 Pathways in New Zealand p26 Pathways in France p27

Contact Details p28

LSI Pathway Pre-Study Form p29

Our Worldwide Accreditations

LSI is committed to maintaining the highest industry standards and actively participates in national industry accreditation schemes. Our schools also maintain memberships with organisations that provide educational research and support development. LSI schools are accredited by and are members of the following organisations:



















Learn and live the language

International atmosphere

You will meet students from all over the world and share the experience of learning a foreign language.

Central locations

With centrally located schools in some of the most desirable cities in the world, LSI students have access to a wide variety of social and cultural activities.

We will find the right level for you

On your first day, we will establish your level and needs with a written test and an interview, and place you in the best class for your level.

Interactive classrooms

At LSI, languages are taught in a dynamic and energetic way. We believe active communication in the classroom is the most effective way of learning — by speaking you will achieve fluency.

Language competence certificate

You receive a certificate on your last day, stating the course attended and the level attained, as proof of your language competence. A report is available if required.

Quality inspected homestays

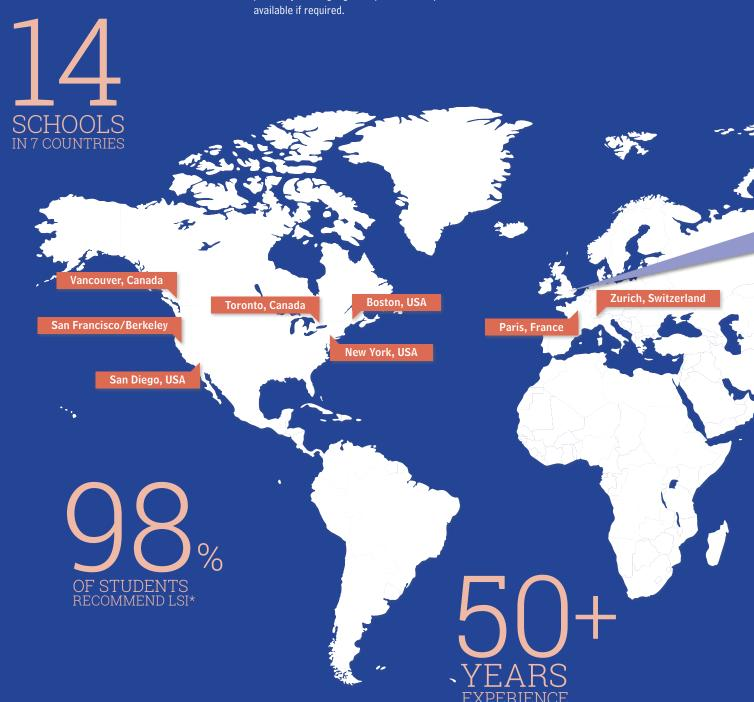
Contact with other students and local people makes sure you practise these skills outside the classroom.

Multicentre courses

Multicentre courses allow you to learn and live the language in more than one LSI location.

Small classes, excellent teachers

Regular individual counselling and effective course design ensure that you make rapid progress in key communication skills. Our teachers are carefully selected, friendly, helpful, and ready to listen.



Fully equipped language centres

LSI Language Centres are fully equipped with up-to-date materials and resources in comfortable surroundings. Computer rooms are readily available for use during lessons or for self-study. Programmes range from intonation practice to grammar and vocabulary development.

Free WiFi

LSI students receive FREE WiFi internet access in school.

119
DIFFERENT
STUDENT
NATIONALITIES

Excellent mix of nationalities

Our students in 2017

| Brazil | 15.0% |
|-------------|--------|
| Italy | 10.8% |
| Japan | 9.0% |
| Turkey | 8 1% |
| Germany | 6.8% |
| China | |
| Austria | |
| Switzerland | 4 1% |
| France | 3 5% |
| Colombia | 3.4% |
| Spain | 2.8% |
| | 2.4% |
| Korea | 2.3% |
| Mexico | 1 9% |
| Russia | 1.7% |
| Taiwan | 1.5% |
| Thailand | 1.4% |
| Poland | 1.3% |
| Israel | 1 1% |
| Argentina | 1.0% |
| Other | 12.00% |



Welcome

At Language Studies International our experience ensures your success.

We have a record of over 50 years of successful language training, with many thousands of satisfied students worldwide. LSI centres provide the perfect environment for learning.

All our teachers provide a high level of care and attention to ensure you achieve your aims. These skills, combined with thorough course preparation, mean that each lesson will bring you a sense of achievement and progress.

At LSI we believe that the fastest and most effective way to learn a language is to learn it and live it in a country in which it is spoken, and we are committed to providing a total learning experience.

Whether you want to improve your language skills for professional, academic or personal reasons, LSI has the right course for you. The social programmes, quality accommodation and the support we provide during your stay will help you feel at home and ensure that you make maximum use of your time abroad. Our reputation is your guarantee.

We look forward to meeting you.

1 1 1 - - - 1

David Immanuel

LSI - Language Studies International



LSI Language Learning System

We're passionate about language learning. That's why we're constantly reviewing the latest trends and methodology in the field.

Academic staff from every LSI school participate in the research and development of our programmes. We ensure that the latest theories of language learning are considered and evaluated throughout our centres. That's why every one of our schools is a healthy environment for learning. The following points are fundamental to our language learning system:

Language Immersion

At LSI we believe that the best way to learn a language is to study in the country where the language is spoken. We want you to immerse yourself in the culture and truly 'live the language'.

LSI Levels

Upon arrival at any LSI school, we'll give you a comprehensive language level test so we ensure you go straight into the right class for you. LSI levels have been closely matched to the Common European Framework, TOEFL iBT, TOEIC, IELTS and University of Cambridge English examinations. To move up to the next LSI level you need to master our specific 'level objectives', which you can demonstrate by test scores and class participation.

At LSI we understand that some students learn faster than others, so our course is tailored for you as the individual. There are regular opportunities to discuss your progress with your teacher.

Through systematic testing, monitoring your class performance and constant teacher appraisal, the school academic director will track your progress and identify exactly when you have mastered the level objectives and are ready to move up to the next level. This monitoring and testing allows us to grade between and within levels, allowing you to spend more time studying with the students and materials at the level which is right for you.

Latest Materials

We're constantly reviewing the latest materials available for language learning. We provide you with what our academic team have identified as being the very best materials currently available for your level. We are also committed to providing the latest technology, utilising the most cutting edge audio, video and web based resources to bring modern, real world language into the classroom.

Cultural Exchange

As you 'learn and live the language' you will gain a greater understanding of the country in which you are studying. And as our students come from all over the world, our centres are not just places to learn languages, but are also places to meet and share experiences with people from a huge range of backgrounds and cultures.

Quality Teachers

We understand that our students' single most identifiable measure of programme quality is the teacher. That's why at LSI we only work with dedicated, highly motivated teachers, qualified with country specific teaching credentials.


As such we have a systematic programme of teacher development and performance evaluation. All of our students are regularly invited to provide feedback so that we can ensure that your teacher meets your expectations.



E-LSI (E-Learning from LSI) www.lsi.edu/e-lsi

Our custom built on line learning system works alongside our classes to help you maximise your time with us. Through your unique log in, you can access your test scores, prepare for and record your 1-2-1 tutorials with your teacher, and access a wealth of further learning resources to supplement and extend your in class learning.†

Your test results can also be analysed to provide unique learning objectives for you, giving you the chance to study exactly what you need in order to progress.



Student Progress

Throughout the LSI programme, we monitor the academic development and well-being of each and every student carefully. We ensure that every student progresses as quickly as possible and achieves their full potential. At LSI we are very proud of our high student satisfaction rates.

The level reached after studying at LSI depends on a variety of factors:

- Duration of the course the longer the course, the better the results
- Number of lessons a more intensive course helps you progress faster
- The language level of the student at entry

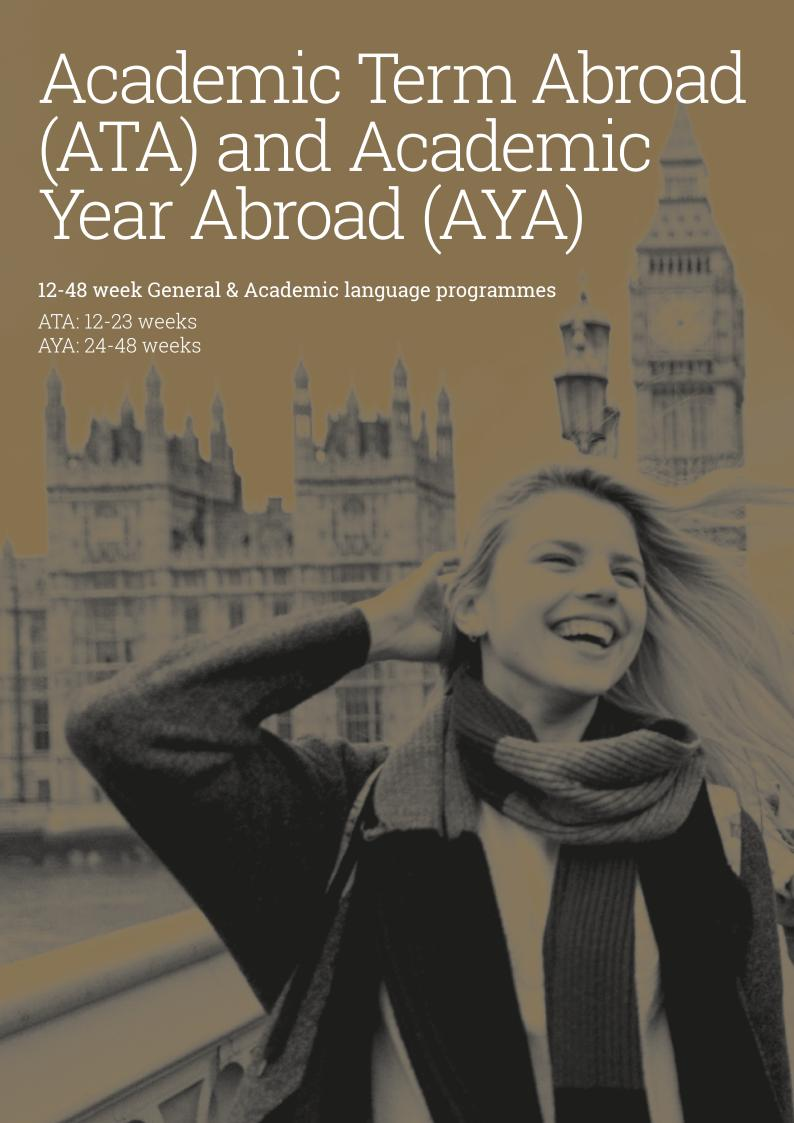
Final results will always depend on you, the student. Active participation in afternoon social activities, making new friends from all over the world, immersing yourself in the local culture, as well as speaking the target language as much as possible, will greatly affect your achievements.

"About my TOEFL course, I liked that the classes were small so the teacher had time to explain to every single student. The teachers are prepared."

BERTHA OLMOS CARRILLO, MEXICO

| LSI Level | Skill Level | Charde | IFLEC | ALTE | Council of | Camaharidasa | TOFFI | TOFIC* |
|-----------------------|---|--------------------|-------|---------------|--------------|--------------------------------|--------------|----------------------------|
| LSI Level | Skill Level | Study Time | IELTS | ALTE Level | Europe Level | Cambridge ELA Exams | TOEFL iBT | TOEIC* |
| Advanced | The student can communicate very well using most structures accurately. Can deal with cognitively demanding material quickly and has developed linguistic virtuosity. | Progress varies | 6.5+ | 4–5 | C1 & C2 | Take CAE, CPE | 110-120 | L/R 945+ S/W 400+ |
| Upper Intermediate | The student uses a wide range of structures, has linguistic confidence and has greater awareness of the conventions of use. | 8-12 weeks | 5–6 | 3 | B2 | Take FCE; Pre- pare for CAE | 87–109 | L/R 785-944 S/W 310-399 |
| Intermediate | The student is an independent user and has better control of grammar and vocabulary. Occasional errors, but a good understanding of the language. | 8-12 weeks | 4–5 | 3 | B1 | Prepare for FCE | 57–86 | L/R 550-784 S/W 240-309 |
| Pre-Intermediate | The student can manage well in a wider range of situations and express opinions and attitudes in a limited way. | 8-12 weeks | 3–4 | 2 | A2 | Take PET | 9–56 | L/R 225-549 S/W 160-239 |
| Elementary | The student has the capacity to deal with simple, straightforward information and to negotiate meaning in familiar contexts. | 4-6 weeks | 2–3 | 2 | Al | Take PET | 0-8 | L/R 120-224 S/W 80-159 |
| Beginner | The student has the ability to communicate and exchange basic information. | 4-6 weeks | 1 | 1 | | Take KET | | |

 $[\]star$ TOEIC has two scores for Listening/Reading and Speaking/Writing



Additional Academic Support and Management

Academic Term Abroad and Pathways Induction

Students receive a special induction and orientation during their first week, ensuring that both they and the Academic Director are clear about their goals and expectations. This induction also ensures that the student knows how best to benefit from all the services that the school offers.

Academic Term Abroad and Pathways Additional Sessions

Each student receives personal supervision and extra support from our academic team in conjunction with the school's Pathways counsellor to ensure that their academic goals are met.

In addition to their regular classes, each student receives 2 x 50 minute sessions per week:

- 1 x 50 minute language review and support
- 1 x 50 minute session on professional development and college/university application support

In these sessions, students choose which topics to focus on. Support is available in a wide range of areas, including but not limited to: employment skills, academic English and college or university application information.

These additional sessions are provided in groups. Sizes may vary between LSI schools.

All LSI students also receive personal academic supervision through regular tutorials and progress testing.

LSI Progress Testing

Regular testing and multi-skill evaluations track exactly how far you have progressed and ensure that our academic team keeps you on track to meet your goals.



"LSI was much more than just a school. I made such good friends and improved my English. It gave me the confidence I needed for my TOEFL test."

EMANUELLE CUNHA, BRAZIL





Academic Term Abroad (ATA) & Academic Year Abroad (AYA)

12-48 week General & Academic language programmes ATA: 12-23 weeks AYA: 24-48 weeks

This could be the most exciting time of your life. Spend up to a year abroad, achieve a high level of fluency in your chosen language and make new friends from all over the world. ATA and AYA programmes differ from shorter courses at LSI because students receive a greater level of academic support and management, including two additional weekly sessions with a teacher. ATA and AYA programmes are also better value than shorter courses.

Key Features of ATA and AYA

- 20, 24, 25 or 30 lessons per week
- Course length 12+ weeks. Recommended start dates: First Monday of January, April and September*
- 2 additional weekly sessions with an LSI teacher. These sessions include language review and support, professional development and college/university application support.
- Minimum age: 16+
- Beginner to Upper Intermediate levels#
- · Lesson: 50 minutes (45 minutes in Zurich)
- Max class size: 16 students (12 in Zurich, 15 in the UK)
- · Afternoon academic options
- Regular testing, academic counselling and assistance with university placement

An individual study plan is designed for you to suit your level, individual aims and the duration of your course.

We continue to check your progress with regular meetings to make sure you achieve your aims. Your study plan options can include: general language classes (see page 9), examination courses, fluency practice, study skills classes, Academic English and English for Business.

The 30 lessons option for ATA or AYA courses are offered at all LSI language centres but please note that other lesson options may vary between schools. We are happy to advise you as to which option is most suitable for your needs.



ATA & AYA Student Progress

As ATA and AYA courses range from 12 to 48 weeks in length, we expect our students to achieve excellent results.

The level reached after an ATA or AYA course depends on a variety of factors:

- Duration of the course the longer the course, the better the results
- Number of lessons often a more intensive course yields better results
- The language level of the students the higher the language level, the more time it may take to advance to the next level

Final results will always depend on you, the student. Active participation in afternoon social activities, making new friends from all over the world, immersing yourself in the local culture, as well as speaking the target language as much as possible, will have enormous impact on your achievements.

Accommodation

All options are available. However, we recommend our carefully chosen homestays to ATA and AYA students, at least for the first month of your course — the friendly welcome you receive helps you settle quickly into life in a new country.

Sample AYA Study Plans

| SCHOOL: LSI Vancouver LESSONS P/WK: 30 + 2 workshop sessions DURATION: 36 weeks | | | | | | | |
|---|----------------------|----------------------------------|--|--|--|--|--|
| Week 1-12 | Week 13-24 | Week 25-36 | | | | | |
| General English | FCE Exam Preparation | General English | | | | | |
| English for Business | FCE Exam Preparation | TOEFL Preparation & Study Skills | | | | | |
| Academic Counselling | Academic Counselling | Academic Counselling | | | | | |

| SCHOOL: LSI London Central LESSON | S P/WK: 30 + 2 workshop sessions DUR | ATION: 36 weeks |
|-----------------------------------|--------------------------------------|----------------------|
| Week 1-12 | Week 13-24 | Week 25-36 |
| General English | IELTS Preparation & Study Skills | CAE Exam Preparation |
| Academic Counselling | Academic Counselling | Academic Counselling |





General Courses

www.lsi.edu/general-courses

Our range of General Courses offers something for everyone – whether you're looking for a short refresher course, or a longer, more intensive course, LSI has the programme to suit your needs.

General 20

During the lessons you rapidly improve your communication skills in a variety of everyday situations. Classes cover grammar, vocabulary, pronunciation, speaking, listening, reading and writing. You use a text book in conjunction with a wide variety of materials and exercises including role-plays, authentic materials, newspapers, magazines, YouTube and other internet content.



Intensive Courses

LSI offers 24, 25 or 30 lesson options per week on our Intensive courses. All our intensive courses consist of the General 20 course (4 lessons per day) and a range of electives to suit all levels, needs and interests (2 lessons per day).

Elective lessons are run twice a week on the Intensive 24 and 25, and every day on the Intensive 30 course. Some electives run on specific dates. Contact schools for details.

| Intensive 24, 25 and 30 Electives |
|---|
| English /French/German for Communication |
| English for Business |
| TEF |
| DELF |
| CCIP |
| Goethe-Zertifikat |
| TOEFL |
| TOEIC |
| IELTS |
| Cambridge Exam Courses (FCE, CAE, CPE, BEC) |

Plus Courses

The combination of group and One-to-One learning is ideal when you want extra help with general skills or more specialised topics. Plus courses are 5 or 10 individual lessons. Our teachers work with you to develop your study plan. This course can supplement a General 20 or Intensive courses.

One-to-One

The fastest way to improve your language skills is through individual lessons. Individual lessons are ideal if you prefer a very personal focus on your own aims.

"I've been at LSI for 12 weeks. It was a pleasure to study here. LSI made everything feel comfortable for me. I hope to be back soon!"

FATIMATA N'DONGO, FRANCE

| | General 20 | Intensive 24 | Intensive 25 | Intensive 30 | Plus 5 | Plus 10 | One- to-One |
|--------------------|-----------------------|---------------------------|---------------|---------------------|----------------------------|---------------------------|---------------------------|
| Locations | All schools | UK, Auckland, Brisbane | US and Canada | All schools | All schools | All schools | All schools |
| Lessons per week | 20 | 24 | 25 | 30 | 5 | 10 | Varies |
| Hours per week | 16.67* (15 in Zurich) | 20 | 20.83 | 25 (22.5 in Zurich) | 3.75 (4.16 in US & Canada) | 7.5 (8.33 in US & Canada) | Varies |
| Minutes per lesson | 50 (45 in Zurich) | 50 | 50 | 50 (45 in Zurich) | 45 (50 in US & Canada) | 45 (50 in US & Canada) | 45 (50 in US & Canada) |
| Minimum level^ | All | All | All | AII# | All | All | All |
| Maximum class size | 16† | 16† | 16 | 16† | 1 | 1 | 1 |
| Minimum age | 16 | 16 | 16 | 16 | 16 | 16 | Varies |

^{*} In the US equates to 20 clock hrs/wk. A clock hour is defined as a 60-minute span of time, with no less than 50 minutes of actual class instruction

^{† 12} in Zurich, 15 in the UK # In Zurich, from elementary level and upwards

[^] Beginner level not available in London Hampstead, Cambridge and Brighton

World of Work

www.lsi.edu/world-of-work

English for Business

English is the international language of business. We have therefore developed a special, flexible, 12 module course designed to rapidly improve your business communication skills.

Every 12 weeks, we recycle the modules with a fresh syllabus. This means students who wish to study longer and consolidate and expand their knowledge of a particular area, can do so without repeating any material.


- Intermediate to Advanced levels
- 10 lessons per week
- Option on our LSI Intensive 30 course
- · Module dates: contact school
- Age 16+
- · Students can join every Monday

In each module, through a combination of written exercises, presentations, dialogues and role-plays in realistic business situations, you will practice and improve your skills in: business vocabulary and "buzz words", email, memo and letter writing, negotiating, interviewing and telephoning in English.

| Module 1 | International Trade |
|-----------|--|
| Module 2 | Developing Leadership Skills & Teambuilding |
| Module 3 | Effective Communication in Presentations |
| Module 4 | Decision Making, Motivation & Delegation, Effective Communication in Meetings |
| Module 5 | Marketing & Advertising |
| Module 6 | E-Commerce, Viral Marketing & Social Media |
| Module 7 | Banking, Stockmarkets, Mergers & Acquisitions |
| Module 8 | Relationship Building & Networking |
| Module 9 | Recruitment Interviewing |
| Module 10 | Business Law, Ethics & Environmental Issues |
| Module 11 | Effective Communication in Selling & Negotiations |
| Module 12 | Management Styles in International Companies |
| | |

Specific modules can be provided on request







"I'm very happy about my decision to choose LSI as my English school. My teachers were really, really excellent."

ISABEL TOBIA, MARKETING, VENEZUELA

www.lsi.edu/work-study-programmes

Study & Work Experience

LSI Study & Work Experience Programmes are an excellent opportunity to practise and develop your language skills in a business environment while gaining valuable work experience.

LSI offers both unpaid work experience placements and paid positions. These programmes are ideal for university-aged students or young professionals with limited experience.

UK

Work Experience (Unpaid)

- Available to EU nationals and for Working Holiday Visa holders
- LSI Intensive 30 course prior to work experience
- Work experience placement for 1-6 months
- You select 3 industries or professional areas in which you would like to work; we then search for a suitable placement for you
- Applications must be received at least 12 weeks in advance
- Minimum age: 18+

Work Experience (Paid)

- Available to EU nationals and for Working Holiday Visa holders
- LSI Intensive 30 or General 20 course prior to work placement
- Full or part-time work placement in an unskilled job for 3-6 months earning at least the minimum wage hourly rate
- Placements are available in hotels but may be based anywhere in the UK
- Applications must be received at least 12 weeks in advance
- · Minimum age: 18+

Australia

Unpaid Internships

- Available in a range of areas including Marketing, Events, HR, Business Administration, Hospitality and Aged Care
- Placement length: 6–26 weeks (depending on the programme)
- Minimum level: Upper Intermediate (equivalent to IELTS 6.0)
- Prerequisite: 12 weeks Intensive 30
- Applications must be made 4 months in advance
- Candidate must be enrolled on a tertiary course, or a recent graduate (within 18 months of course completion)
- Internship must be directly related to educational background
- Ages: 18-30

Working Holiday

- Working holiday visas are available to students from a number of countries
- Live and work in Australia for up to 1 year
- Assistance in preparing CVs, cover letters and interview techniques for job applications

Canada

Working Holiday

- Work anywhere in Canada on an open work permit
- Live and work In Canada for up to 12 or 24 months, depending on your country of citizenship
- Work in any job sector in voluntary or paid employment
- Study for up to 6 months

New Zealand

Unpaid Internships

- LSI Intensive 30 course for 4–12 weeks prior to work experience
- Placements are for 3-6 months and are located mainly in Auckland but some may be based in other cities
- · Ages: 18-30
- Minimum English level: Upper Intermediate
- Internships offered in various areas such as Administration, Advertising, Marketing & Sales, Media & PR, Web development and more
- · Available to Working Holiday Visa holders
- Also available to Trainee Visa holders where the internship forms part of the holder's University study requirements

Working Holiday

- Working holiday visas are available to students from a number of countries
- Students can study up to 6 months on this visa depending on their country of origin
- Live and work in New Zealand for 1 year
- Assistance in preparing CVs, cover letters and interview techniques for job applications



Exam Preparation

LSI students have a very high success rate in examinations. We will be delighted to help you decide which of the many examination courses we offer is right for you.

Overview of Examinations

| NET TO LEVEL: Pre-intermediate (AZ) Intermediate (DI) Upper intermediate (DZ) Advanced (CI) | rmediate (A2) Intermediate (B1) Upper Intermediate (B2) Advanced (C1/C2) | KEY TO LEVEL: | Pre-Intermediate (A2) | Intermediate (B1) | Upper Intermediate (B2) | Advanced (C1/C2) |
|--|--|---------------|-----------------------|---------------------------------------|---|------------------------------------|
|--|--|---------------|-----------------------|---------------------------------------|---|------------------------------------|

| Exan | nination | | Level | Examination Dates | Description |
|--|----------|--|-------|--|--|
| ENG | LISH | | | | |
| PET | | Preliminary English Test | •••• | March, June, November, December | Accepted and highly regarded around the world as proof |
| | FCE | First Certificate in English | ••• | Frequently throughout the year | of competence in English |
| SH | CAE | Certificate of Advanced English | •• | Frequently throughout the year | |
| SESSA | CPE | Certificate of Proficiency in English | • | March, June, December | |
| DGE E | BEC | Business English Certificate | ••• | March, May, June, November, December | |
| CAMBRIDGE ENGLISH LANGUAGE ASSESSMENT | TKT | Teaching Knowledge Test | ••• | Contact schools for dates | Focuses on the core teaching knowledge needed to teach English |
| IELTS | | International English Language Testing System | ••• | Frequently throughout the year | Requirement for enrolment at universities and colleges in the UK, Ireland, Australia and New Zealand |
| TOEF | L | Test of English as a Foreign Language | ••• | Frequently throughout the year | Requirement for admission to universities and colleges in the USA and Canada |
| TOEIG | 2 | Test of English for International Communication | ••• | Frequently throughout the year | Business English exam for international students and professionals |
| GMAT | | Graduate Management Admission Test | ••• | Frequently throughout the year | Recognised by graduate programmes at Universities around the world |
| SAT | | Scholastic Assessment Test | ••• | Frequently throughout the year | Recognised by Universities around the world |
| FRE | NCH | | | | |
| DELF | | Diplôme d'Etudes en Langue Français 1er Degré | ••• | May, October | Recognised by the French Ministry of Education |
| TEF | | Test d'Evaluation de Français | ••• | Frequently throughout the year | Recognised by French speaking universities and companies |
| CCIP | | Diplôme de Français Professionnel (DFP) | ••• | June, December | Recognised by the French Ministry of Education |
| GERI | MAN | | | | |
| ZD | | Goethe-Zertifikat B1 | ••• | April, June-July, August-September, November | Universally accepted as proof of intermediate proficiency in German |
| GZ | | Goethe-Zertifikat B2 | •• | April, June-July, August-September, November | Set as an official entrance requirement by many universities and colleges |

Well structured programmes and advice on exam strategies ensure that you are fully prepared when you take your exam. Please remember to check with us that the examination of your choice is available during your planned stay at LSI.

Cambridge English Language Assessment*

- FCE, CAE, CPE, BEC and TKT preparation courses available
- 20/24/30 lessons per week
- · Lesson: 50 minutes
- 4–12 week programmes
- Minimum age 16+
- · Pre-Intermediate level and above
- Locations see individual LSI language centre pages.

The course focuses on:

- Accurate use of everyday grammar and language structures
- General reading, writing and listening skills
- Extensive development and practice of vocabulary

• Improving the comprehension and communicative ability

Plus, the exam skills needed to obtain a high Cambridge English Language Assessment grade. We offer the Cambridge TKT exam at some centres where we run the English for Teaching course.

IELTS, TOEFL iBT & TOEIC Courses*

- 24/25/30 lessons per week
- · Lesson: 50 minutes
- 1—24 week programmes
- Minimum age 16+
- · Intermediate level and above
- Locations see individual LSI language centre pages.

Up to 20 lessons per week which concentrate on grammar input and language skills and 10 lessons per week which focus on study skills and exam practice. In this course you will study:

- · Accuracy with grammatical structures
- Communicative skills and ability
- Functional structures
- · Vocabulary extension
- · Active study skills
- Exam skills needed to obtain a high IELTS, TOEFL iBT or TOEIC score.

Mini Group Exam Preparation

- 20, 30 or 40 lessons per week
- 4-12 week programmes
- Participants: Maximum 5
- IELTS/TOEFL/PET/KET/FCE/CAE/CPE levels
- 1 lesson: 45 minutes (50 minutes USA & Canada)

100% exam focused preparation working intensively on the grammar, vocabulary, reading, writing, listening and speaking skills necessary for the exam of your choice. This complete focus on your exam, taught in a small group, provides a fast route to success in the chosen exam.



About LSI's Pathway Programme

www.lsi.edu/pathways

Start your journey to an undergraduate or postgraduate qualification from a university or college in the UK, Canada, USA, New Zealand or Australia. LSI's Pathway Programme supports you from the moment you register. We'll help you find the right programme for you and provide you with the support you need to meet the entry requirements. We'll help you through the application and enrolment process and ensure that you meet the academic standards of English required.



Simple and guided transfer from LSI's Pathway programme into one of our trusted partner institutions

Conditional letters of acceptance from chosen institutions

Academic support to help you reach the academic English standards required

Receive an introduction to your chosen institution from the local LSI school, including quest lectures and campus tours

Programme varies in different countries. See country pages for details.



LSI Pathways In France

LSI offers the Pathways Programme in our school in Paris. The programme focuses on helping students reach the academic French level required for entrance to French-speaking universities and colleges. LSI will guide you through the application and enrolment process ensuring you select the right course for you.



Is LSI's Pathway Programme appropriate for you?

LSI's University Pathway Programme is designed for recent high school graduates or university or college graduates interested in enrolling in undergraduate or postgraduate programmes in the UK, USA, Canada, New Zealand or Australia. The LSI Pathway programme is appropriate for all students who want to reach the academic standards of English required to participate and thrive in a university or college based in an English speaking country.

Why Choose LSI's Pathways Programme?

LSI has been preparing international students for university and college admission in the UK, Canada, USA, New Zealand, Australia and France since 1965.



- · LSI has partner agreements with reputable institutions around the world.
- · Many of LSI's partner institutions accept LSI's own levels as proof of language level in place of external tests; TOEFL, TOEIC, IELTS etc.
- LSI provides complimentary counselling services to all Pathway students, helping to find the right programmes and supporting students through the application process.
- · In London, LSI Independent Sixth Form College's experienced academic staff has helped students reach the most prestigious institutions in the UK.
- · Every LSI Pathway graduate is prepared academically and culturally to attend and thrive in their chosen university or college programme.



Academic Excellence

- · LSI is committed to academic excellence. Our Academic Directors and teaching staff are continuously working to provide the very latest in teaching methodology, materials
- All Pathway students get individual monitoring
- to assess and support progress.

- LSI's e-learning system helps our students practice their English and organise their studies.
- LSI organises partner institution tours and arranges for LSI students to attend guest lectures at LSI's partner institutions*.



Programme Information

www.lsi.edu/pathways/programme_information

LSI's Pathways programme prepares students for the academic challenges facing them on English speaking programmes at top colleges & universities in the UK, USA, Canada, Australia and New Zealand

Course length

12-48 weeks

Students will learn general language skills and academic skills necessary to thrive on English speaking undergraduate and post graduate programmes. The LSI Pathways programme also prepares students for the challenges faced in an English speaking workplace.

By the end of the course, students are expected to reach LSI's Advanced level, equivalent to TOEFL iBT 110 or IELTS 6.5+.

Start dates

LSI's Pathways programme starts on the first Monday of January, April and September. Students may start in the General English programme on any Monday and later transfer into the Pathways programme.

Academic English

LSI's Pathways programme includes the Academic English course. This course is built by the counsellor, student and academic manager to give the student the best chance of reaching their chosen institution's academic targets.

The course is a combination of general English, Cambridge Assessment Exam Preparation and Academic Exam (IELTS/TOEFL) preparation, depending on the needs of the students and their chosen institution.

In addition, two further Pathways classes per week allow time to discuss progress, work on applications and tackle any language issues.

This combination, tailored for each student, meets individual hopes and needs. This is all supported by specialised, targeted, online resources through our online learning system, E-LSI.

What skills do we teach?

- · University research and presentation skills
- Effective communication in academic situations
- · Exam skills and techniques
- · Note taking and organising
- Essay writing skills, including critical thinking and developing and presenting arguments
- Optional classes include: Cambridge English Exam courses, FCE/CAE/CPE/BEC - IELTS, TOEFL iBT, TOEIC - Business English

"Lessons were well organized; the activities and topics were interesting. I liked the simulated TOEFL tests in the computer lab."


FRANCISCO FUENTES MELLA, SPAIN



Programme Information for Pathways in France

The Pathways Programme in Paris will prepare students for the DELF and DALF examinations, both of which are accepted as proof of French language level by French-speaking universities and colleges. In addition the programme helps students to develop the academic skills needed to thrive in a university setting.

Course length and dates are the same as the English-speaking Pathways programmes.




Pathways Admission

www.lsi.edu/pathways/admission

Candidates interested in applying for the Pathways programme will need to fulfill certain requirements. LSI has a step by step guide to the application process.

Application Process



- Complete our free online test of English: www.lsi.edu/en/english-level-test*
- 2 Complete our pre-study evaluation form
- Contact one of our local representatives or LSI Pathways counsellor to discuss your goals.

 After submitting a pre-study evaluation form, an LSI Pathways counsellor will be in touch with you to discuss your options and the application process.
- 4 Complete an LSI enrolment form and register on a Pathways programme
- 5 Email a copy of your high school &/or university transcripts to your LSI Pathways counsellor

Admission Requirements

Students need to complete LSI's preliminary language level tests, submit a pre-study evaluation form and submit copies of their high school &/or university transcripts.

Language level requirements

LSI's Pathways programme is designed for students who need to meet language requirements to enter an English or French-speaking university, college or further education programme, or simply wish to expand their ability to use the language in an academic setting. The Pathways programme is appropriate for students who have at minimum language level sufficient to study in LSI's Intermediate level. Students who have not yet reached the minimum language level to start the Pathways programme may join the general language programme until they reach the necessary level. This is an excellent way to reach your goals as quickly as possible from a lower starting point.

Programme entry requirements for preferred university and college programmes vary, but students may register at LSI with any level of English or French.



Partner Colleges and Universities

www.lsi.edu/pathways/partners

Enrol on an LSI Pathway course and seamlessly transition into one of our partner institution's programmes upon reaching the required level of English.

Direct Transfers and Conditional Offers

Many of LSI's partner institutions accept LSI's own levels in place of an external test of English, such as TOEFLIBT, TOEIC, IELTS etc.

LSI's Pathways counsellors can apply on behalf of the student, making the application process simple.

Direct Transfers and conditional offers services may vary in different countries.

Partner Institution Programmes

IISΔ

| Institution | Location | English Requirement |
|--|------------------------|---|
| Adelphi University | Garden City, NY | TOEFL/IELTS waived [†] |
| American International College | Springfield, MA | TOEFL/IELTS waived upon completion of level 5 |
| American University | Washington, D.C. | TOEFL/IELTS waived† |
| Arkansas State University | Jonesboro, AR | Completion of level 3 for direct undergraduate admission; completion of level 4 for direct graduate admission |
| Auburn University | Auburn, AL | TOEFL/IELTS waived [†] |
| Benjamin Franklin Institute of Technology | Boston, MA | TOEFL/IELTS waived upon completion of level 5 |
| California International Business University (CIBU) | San Diego, CA | TOEFL/IELTS waived upon completion of level 5 |
| Cambridge College | Springfield, MA | TOEFL/IELTS waived upon completion of level 5 |
| College of Idaho | Caldwell, ID | TOEFL/IELTS waived upon completion of level 5 |
| College of the Desert | Palm Desert, CA | TOEFL/IELTS waived upon completion of level 5 |
| Community Colleges of Spokane | Spokane, WA | TOEFL/IELTS waived upon completion of level 3 |
| Fisher College | Boston, MA | TOEFL/IELTS waived upon completion of level 4 |
| Florida International University | Miami, FL | TOEFL/IELTS waived† |
| Full Sail University | Winter Park, FL | TOEFL/IELTS waived upon completion of level 5 |
| Golden Gate University | San Francisco, CA | TOEFL/IELTS not waived |
| Grossmont Community College | San Diego, CA | TOEFL/IELTS waived upon completion of level 4 |
| Humboldt State University | Arcata, CA | TOEFL/IELTS waived upon completion of level 5 |
| Los Angeles Film School | Los Angeles, CA | TOEFL/IELTS waived upon completion of level 5 |
| Louisiana State University | Baton Rouge, LA | TOEFL/IELTS waived† |
| Maryville University | St. Louis, MO | TOEFL/IELTS waived upon completion of level 5 |
| Metropolitan College of New York | New York, NY | TOEFL/IELTS waived upon completion of level 5 |
| National University | California & Nevada | No TOEFL/IELTS, completion of level 5 and then student takes National's ELP 820 for one month |
| New York Film Academy | New York, NY | Admission to diploma programmes requires completion of LSI's Upper Intermediate level (TOEFL/IELTS waived) |
| Notre Dame de Namur University | Belmont, CA | TOEFL/IELTS waived for undergraduate upon completion of level 4, for graduate upon completion of level 5 |
| Platt College | San Diego, CA | TOEFL/IELTS waived upon completion of level 5 |
| Prince William Sound Community College | Valdez, AK | TOEFL/IELTS waived upon completion of level 3 |
| Rocky Mountain College of Art & Design | Lakewood (Denver), CO | TOEFL/IELTS waived upon completion of level 4 |
| Saint Michael's College | Colchester, VT | TOEFL/IELTS waived upon completion of level 5 |
| San Francisco State University | San Francisco, CA | TOEFL/IELTS score of 61 or IELTS score of 6.0 required |
| Schiller International University | Largo, FL | TOEFL/IELTS waived upon completion of level 5 |
| Seattle Central Community College | Seattle, WA | TOEFL/IELTS waived upon completion of level 5, students must take English and math placement exams and may be placed in the College |
| | | Bridge Programme |



USA continued...

| Institution | Location | English Requirement |
|-----------------------------------|----------------|--|
| UC Berkeley Extension | Berkeley, CA | Will issue conditional acceptance but must submit test score |
| University of Central Florida | Orlando, FL | TOEFL/IELTS waived [†] |
| University of Illinois at Chicago | Chicago, IL | TOEFL/IELTS waived [†] |
| University of Kansas | Lawrence, KS | TOEFL/IELTS waived [†] |
| University of the Pacific | Stockton, CA | TOEFL/IELTS waived [†] |
| University of South Carolina | Columbia, SC | TOEFL/IELTS waived [†] |
| William Jessop | Sacramento, CA | Admission to BA programmes on completion of level 4, and to MA programmes on completion of level 5 |

[†]To meet the English language requirement the student can take the Pearson/Versant test at their LSI school

"Good class organization,
I really learned new
things in my class and
I like the English-only
zone – that's rarely
found in other schools."


HATTAN KHEDIR DAMANHOURI, SAUDI ARABIA

Canada

| Institution | Location | English Requirement |
|------------------------------|---------------|---|
| Acsenda School of Management | Vancouver, BC | Admission to the Bachelor of Business Administration degree programme requires completion of LSI's Advanced level (CEFR level C1) |
| Evergreen College | Ontario | Admission to certificate and diploma programmes requires completion of LSI's Upper Intermediate level (TOEFL/IELTS waived) |
| Lambton College | Ontario | Admission to certificate and diploma programmes requires completion of LSI's Upper Intermediate level (TOEFL/IELTS waived) |
| Niagara College | Welland, ON | Admission to certificate, diploma, and advanced diploma programmes requires completion of LSI's Upper Intermediate level (TOEFL/IELTS waived). Admission to degree programmes requires completion of LSI's Advanced level (TOEFL/IELTS waived). |
| Toronto Film School | Toronto, ON | The completion of LSI Upper Intermediate (CEFR Level B2) |
| Wilfrid Laurier University | Waterloo, ON | Admission to degree programmes requires completion of LSI's Advanced level and Laurier's LEAF programme. (TOEFL/IELTS waived) |
| Yorkville University | Toronto, ON | Diploma and bachelor programmes. Completion of LSI Upper Intermediate (CEFR Level B2) required for diploma programmes and LSI Advanced (CEFR Level C1) for degree programmes. |

New Zealand

| Institution | Location | English Requirement |
|-------------------------------|-------------------------|--|
| Avonmore Institute | Takapuna, Auckland | Admission to range of certificate and diploma courses with IELTS 5.5 (no band lower than 5) or 42 points in the PTE |
| International Travel College | Auckland | Admission to range of certificate and diploma courses with a minimum IELTS score of between 5.0 to 5.5 depending on course |
| Whitecliffe School of Design | Parnell, Auckland | Admission to range of certificate and degree courses with a minimum IELTS score of between 5.5 to 7.0 depending on course |
| UNITEC | Mt. Albert, Auckland | Admission to range of degree and diploma courses. Course-specific and country-specific entry requirements |
| Auckland Institute of Studies | Mt. Albert, Auckland | Admission to range of degree and diploma courses with a minimum IELTS score of 6.0 |
| Ardmore Flying School | Papakura, Auckland | Admission to diploma and licensing courses with a minimum IELTS score of 6.0 |
| Animation College | Auckland | Admission to range of degree and diploma courses with IELTS 6 (no band lower than 5.5) |
| Taylor's College | Auckland | Admission to range of certificate courses with a minimum IELTS score of between 4.0 to 5.5 depending on course |



LSI Pathway Counsellors

www.lsi.edu/pathways/counsellors

Every LSI school has a trained counsellor on site to provide advice and support throughout the university application process.

Meet LSI's Pathway Counsellors



Mark Lane London Central



Lucy Rumack New York



Rob Petrie Boston



Dr. Michael McGrath London Hampstead




Lauren Macdonald San Diego



San Francisco/Berkeley




Greg Wickline



LSI Counsellors help our students in the

- Find the right programmes for each student by understanding their specific goals and skills
- · Introduce students to a wide variety of programmes of which they may not have been aware
- Guide students through the application process
- Provide conditional letters of acceptance (LOA) from LSI partner universities & colleges*
- Organise guest lectures and tours of partner institution campuses
- · Provide UCAS support in the UK
- · Along with the LSI academic staff, ensure students are prepared to thrive in the college or university of their choice





Anthony Drury Brighton



Lisa Kilmartin Toronto



Kevin Keeler Vancouver



Agnes Gulczynska Cambridge



Brad Roberts Auckland



Jasmine Clarke Brisbane



Emmanuel Viret Paris



Pathways in Australia www.lsi.edu/pathways/australia

Why Study in Australia?

- · World-class institutions
- · Convenient locations in major cities
- · Safe and friendly student environment
- · Work rights and work visas available

Pathways

LSI's Pathway programme

(12-48 weeks)

Develop the language and academic skills required when applying for entry to Australian colleges and universities



Working in Australia

Permission to work - Temporary Graduate visa, subclass 485

Depending on qualifications, students may be able to work in Australia after completion of their studies for up to four years from the date the visa is granted*.

*Information subject to change. For up-to-date information, please visit the Department of Immigration and Border Protection website: www.homeaffairs.gov.au/









LSI Campus in Australia

Brisbane

LSI Brisbane is located in a heritage building in the heart of the city next to the Brisbane River, close to shops, restaurants and public transport links.









Pathways in the UK www.lsi.edu/pathways/uk

Why Study in the UK?

- · World-class institutions steeped in tradition
- · The historic centre of the English speaking world
- · Rich & diverse cultural heritage

Pathways

LSI's Pathway programme (12-48 weeks)

A level programmes at LSI **Independent Sixth** Form College (12-24 months)

Application to UK universities & colleges through UCAS

University or college programme (1-4 years)

Working in the UK

University & college students can work up to 20 hours per week during term time*

Students may be able to work for one year after their programme finishes

*Information subject to change. For up-to-date information, please visit www.gov.uk



LSI Campuses in the UK



London Central

LSI London Central is located in the heart of the city, close to universities and the fashionable entertainment district of Soho, in an area full of cafes, bars and pubs catering to the lively student population.

London Hampstead

The leafy and picturesque neighbourhood of Hampstead is located just 3 miles from the very centre of London. Hampstead village is brimming with charming restaurants, cafes and boutiques. LSI London Hampstead's excellent location means students benefit from both nearby accommodation options and easy access to London's famous sites.



Brighton

Our Brighton school consists of two campuses, just a ten minute walk from each other. Shops, coffee houses, pubs, restaurants and a leisure centre are all nearby.

















Cambridge

The school is ideally located in a quiet residential area, convenient for both the train station and the city centre.



LSI Independent Sixth Form College

LSI Independent Sixth Form College provides high quality, fully accredited, A level and university preparation programmes. We prepare students from all over the world to gain entry into some of the UK's most prestigious universities.

A level Courses in the UK

A levels are the standard qualifications required for admission to most UK universities. LSI offers one-year, 18 months and two-year A level programmes depending on the student's prior knowledge and qualifications. Generally, A levels are studied over two years with students selecting three subjects.

LSI Independent Sixth Form College mainly offers the following subjects at A level but other subjects can be catered for on request:

- Art
- Biology
- Business
- Chemistry
- Computer Science
- Economics
- English Language & Literature
- English Literature
- French
- Geography

- German
- History
- Latin
- Mathematics
- Further Mathematics
- Physics
- Politics
- Psychology
- Sociology
- Spanish

"A level students make excellent progress in lessons, demonstrating high levels of subject knowledge and academic skills."

CURRENT LSI EDUCATION ISI INSPECTION REPORT

Pathways in Canada www.lsi.edu/pathways/canada

Why Study in Canada?

- · World-class institutions
- · Inexpensive tuition fees and living expenses
- A growing economy with employment opportunities
- Post-graduate work permits (1-3 years)

Pathways

LSI's Pathway programme (12-48 weeks)

College or university programmes (1-4 years)

Working in Canada

College and university students are able to work during and after their programmes

Post-Graduate work permits are available for 1-3 years depending on the length of study

Students are eligible to apply for Permanent Residence after one year of postgraduate work experience. If successful, permanent residence can usually be achieved with 3-12 months.*

 \star Information subject to change and may vary among provinces. For up-to-date information, please visit the Citizenship & Immigration Canada (CIC) website: www.cic.gc.ca/english/study/index.asp





LSI Campuses in Canada



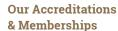
Toronto

Located in Rosedale, one of the most beautiful residential neighbourhoods in Canada's largest city, LSI Toronto is well placed for exploring all that the area has to offer.



Vancouver

The school is conveniently located for bus, Seabus and Skytrain transportation links and the city's main attractions.











Pathways in the USA www.lsi.edu/pathways/usa

Why Study in the USA?

LSI's Pathway programme offers guaranteed transfers to partner institutions across the USA.

- · World-class institutions
- · The cultural and economic centre of the English speaking world
- · A growing economy with employment opportunities
- · Post-graduate work permits

Pathways

LSI's Pathway programme (12-48 weeks)

Seamless transition to LSI partner institution

University or college programme (1-4 years)

Working in the USA

University & college students can work up to 20 hours per week*

OPT - Optional Practical Training

Students may be able to work for one year after their university programme finishes

*Information subject to change. For up-to-date information, please visit the Immigration and Customs Enforcement (ICE) website: www.ice.gov/ sevis/students





LSI Campuses in the USA



New York

Located in a newly renovated Renaissance Revival building designed by the architects who created Grand Central Terminal, LSI New York is in the heart of the historic Financial District, only blocks from Wall Street, New York Stock Exchange, the National September 11 Memorial and One World Trade Center.



Boston

LSI Boston is situated in a commercial brownstone building on the borders of Chinatown and the Theatre and Financial Districts.



San Diego

LSI San Diego is located in a modern building in the heart of the city, close to all amenities and within easy walking distance of such attractions as San Diego Zoo, the Gaslamp District, Balboa Park and the San Diego Bay.



San Francisco/Berkeley

A relaxed and charming town, Berkeley offers visitors easy access to all the attractions of San Francisco. The school occupies a two-storey building in downtown Berkeley just moments from the station and the UC Berkeley university campus.
















Pathways in New Zealand

www.lsi.edu/pathways/new_zealand





Auckland

University

of Auckland

LSI Auckland is located right in the centre of the city close to cafes and restaurants, and features bright and airy classrooms overlooking the palm trees in Myers Park. There are excellent public transport links and amenities within a few minutes' walk.

Why Study in New Zealand?

- · World-class institutions
- Convenient locations in major cities on both islands
- · Safe and friendly student environment
- · Work rights and work visas available

Pathways

LSI's Pathways programme

(12-48 weeks)

Gain the language skills you need to meet entry requirements of colleges and universities and succeed in your studies.

All LSI Auckland students receive National Student Numbers to track academic progress throughout their stay in NZ.

College or university programmes (6 months – 4 years)

Working in New Zealand

LSI, college or university students can work up to 20 hours per week if enrolled in courses of 14 weeks or longer*

Post-Graduate work visas are available:

- 12 months (Open)
- + 2 3 years (Employer Assisted)*

*Information subject to change. For up-to-date information, please visit: www.newzealandnow.govt.nz/







Ponsonby

500m











Pathways in France www.lsi.edu/pathways/france

Why Study in France?

- · World class institutions
- · Convenient location in central Paris
- · Safe and friendly student environment
- · Cultural and economic centre

Pathways

LSI's Pathways programme

(12-48 weeks)

Gain the language skills on our DELF and DALF examinations courses needed to meet language entry requirements at French colleges and universities.



Assistance in applying to up to 3 French universities. Additional fees apply.



College or university programmes


Licenses (L1, L2, L3) are undergraduate degrees courses requiring 3 years of study. Master's (M1, M2) are graduate degree courses requiring 2 years of study.



Working in France

LSI, college or university students can work up to 20 hours per week with a French student visa

* Information subject to change. For up-to-date information please visit www.campusfrance.org/en/









LSI Campus in France

Paris

Situated in the historical heart of the city, LSI Paris is right by the Centre Pompidou and close to Notre Dame de Paris, and the sophisticated yet bohemian Marais and Les Halles districts. The school is easily accessible by Metro.













Learn and live the language

UK

LSI London Central

19-21 Ridgmount Street London WC1E 7AH Tel. +44 (0)207 467 6500 Email: lon@LSI.edu

LSI London Hampstead

13 Lyndhurst Terrace London NW3 5QA Tel. +44 (0)207 794 8111 E-mail: ham@LSI.edu

LSI Brighton -Portland Campus

55-61 Portland Rd Brighton BN3 5DQ Tel. +44(0)1273 735 975 E-mail: bri@LSI.edu

LSI Brighton -Ventnor Campus

13 Ventnor Villas Brighton BN3 3DD Tel. +44 (0)1273 722 060 E-mail: bri@LSI.edu

LSI Cambridge

41 Tenison Road Cambridge CB1 2DG Tel. +44 (0)1223 361 783 E-mail: cam@LSI.edu

USA

LSI Berkeley

2015 Center Street Berkeley CA 94704 Tel. +1 510 841 4695 Fax. +1 510 841 3015 E-mail: ber@LSI.edu

LSI San Diego

1706 5th Avenue San Diego CA 92101 Tel. +1 619 234 2881 E-mail: san@LSI.edu

LSI Boston

105 Beach Street Boston MA 02111 Tel. +1 617 542 3600 E-mail: bos@LSI.edu

LSI New York

40 Rector Street, 10th Floor, Suite 1000 New York NY 10006 Tel. +1 212 965 9940 E-mail: nyc@LSI.edu

Canada

LSI Vancouver

2nd Floor 806 Homer Street Vancouver B.C. V6B 2W5 Tel. +1 604 683 7654 E-mail: van@LSI.edu

LSI Toronto

Suite 210, 1055 Yonge Street Toronto ON M4W 2L2 Tel. +1 416 928 6888 Fax. +1 416 928 3388 E-mail: tor@LSI.edu

New Zealand

LSI Auckland

Level 1, 10–12 Scotia Place Auckland City Tel. +64 (0)9 303 3097 Fax. +64 (0)9 303 3497 E-mail: auc@LSI.edu

Australia

LSI Brisbane

93 Edward Street Brisbane QLD 4001 Tel. +61 (0)7 3221 6977 Fax. +61 (0)7 3221 6861 E-mail: bne@LSI.edu

France

LSI Paris

23 Rue du Renard 75004 Paris Tel. +33 (0)1 4260 5370 E-mail: par@LSI.edu

Switzerland

LSI Zurich

Kreuzstrasse 36 8008 Zurich Tel. +41 (0)44 251 5889 Fax. +41 (0)44 251 5805 E-mail: zur@LSI.edu



Visit lsi.edu to find out more about our schools and take a virtual tour

LSI Pathway Programme Pre-Study Form



| Student Information | Professional Background continued |
|---|---|
| Full Name: | What are your future professional goals? |
| Date of birth (D/M/Y): | |
| Nationality/Citizenship: | |
| Agency: | |
| LSI Student ID (if Applicable): | |
| LSI Online Language Test Result (please take our online test at www.lsi.edu/en/english-level-test): | |
| Educational Background | |
| What is your highest level of education? | |
| ☐ High School in Progress | |
| ☐ High School Completed | |
| ☐ Post-Secondary/Undergraduate Education in Progress | |
| ☐ Post-Secondary/Undergraduate Education Completed | |
| ☐ Graduate Studies in Progress | |
| ☐ Graduate Studies Completed | |
| What field did you graduate in (if applicable)? | |
| | |
| What certification did you receive (Certificate, Diploma, Degree, etc. if applicable)? | |
| | |
| Designational Designational | |
| Professional Background | |
| Please list any previous professional experiences you may have had (in the last three years): | |
| | |
| | |
| | |
| | |
| | |
| | |
| | |
| | Educational Goals |
| | Please select the study area of interest: |
| | Please select the post-secondary certification of interest: |
| | Certificate (8 months - 1 year) |
| | Diploma (2 years) |
| | Advanced Diploma (3 years) |
| | ☐ Bachelor/Baccalaureate Degree (3-4 years) |
| | ☐ Post-Graduate/Post-Degree/Post Baccalaureate (8 months - 2 years) |
| | |
| | ☐ Master's Degree (1-2 years) |
| | Where would you like to study? |
| | Which LSI school would you like to study in? |
| | ☐ Brighton ☐ Cambridge ☐ London Central ☐ London Hampstead ☐ Boston ☐ New York ☐ San Diego ☐ San Francisco/Berkeley ☐ Toronto ☐ Vancouver ☐ Brisbane ☐ Auckland ☐ Paris |
| | Expected start date of LSI Pathway Programme: |
| | Expected start date of university/college programme: |
| | |



